

To begin with, thank you for purchasing Cut-it. We have put all our heart and skills into making this tool. We hope it will give you complete satisfaction.

Cut-it is a software designed for sound editors who want to quickly detect and spot video cuts in their DAW. It is very helpful for editing the audio according to the cuts in a film.

The automatic cut identification is straightforward and fast. Drag and drop a video or EDL file and Cut-it will generate markers as well as a cut track containing an empty audio clip for each detected shot.

In one click, you can export an AAF file, containing the cut track and/or the markers, which can then be imported into most DAWs (Pro Tools, Logic Pro...). Super easy!

### MINIMUM SYSTEM REQUIREMENTS



macOS 10.13 and later (Intel / Apple Silicon) (64-bit)



- Windows 7 and later (64-bit)
- iLok 2 or higher

## 

Based in Paris (France), at the heart of Poly Son Post Production studios, we work closely with sound engineers, sound editors, re-recording mixers and developers.

Our team has been supporting directors and artists since the early 2000s in designing and implementing the sound of their artistic creations. From international blockbusters to indie movies, podcasts, installation art and more, our work can be heard on hundreds of projects.

HAL seeks to develop innovative tools that are created by and destined for post-production professionals, focusing on audio quality and simplicity of use.

If you have any questions or, feel free to email us at <a href="mailto:support@hal-audio.com">support@hal-audio.com</a>

# 




### **1** Run the installer

The Cut-it installer can be downloaded from the product page right here:

→ https://www.hal-audio.com/downloads/#cut-it

After downloading and opening the Cut-it installer, please follow the on-screen instructions.



iLok registration

Cut-it is licensed using the iLok system and you need to have an iLok account in order to use it. Note that setting up an iLok account is free, and you will find all necessary information on how to do it on <u>www.ilok.com</u>


Either select the menu Licenses → Redeem Activation Code, or click on the small « Redeem Activation Code » icon on the upper right of the application.

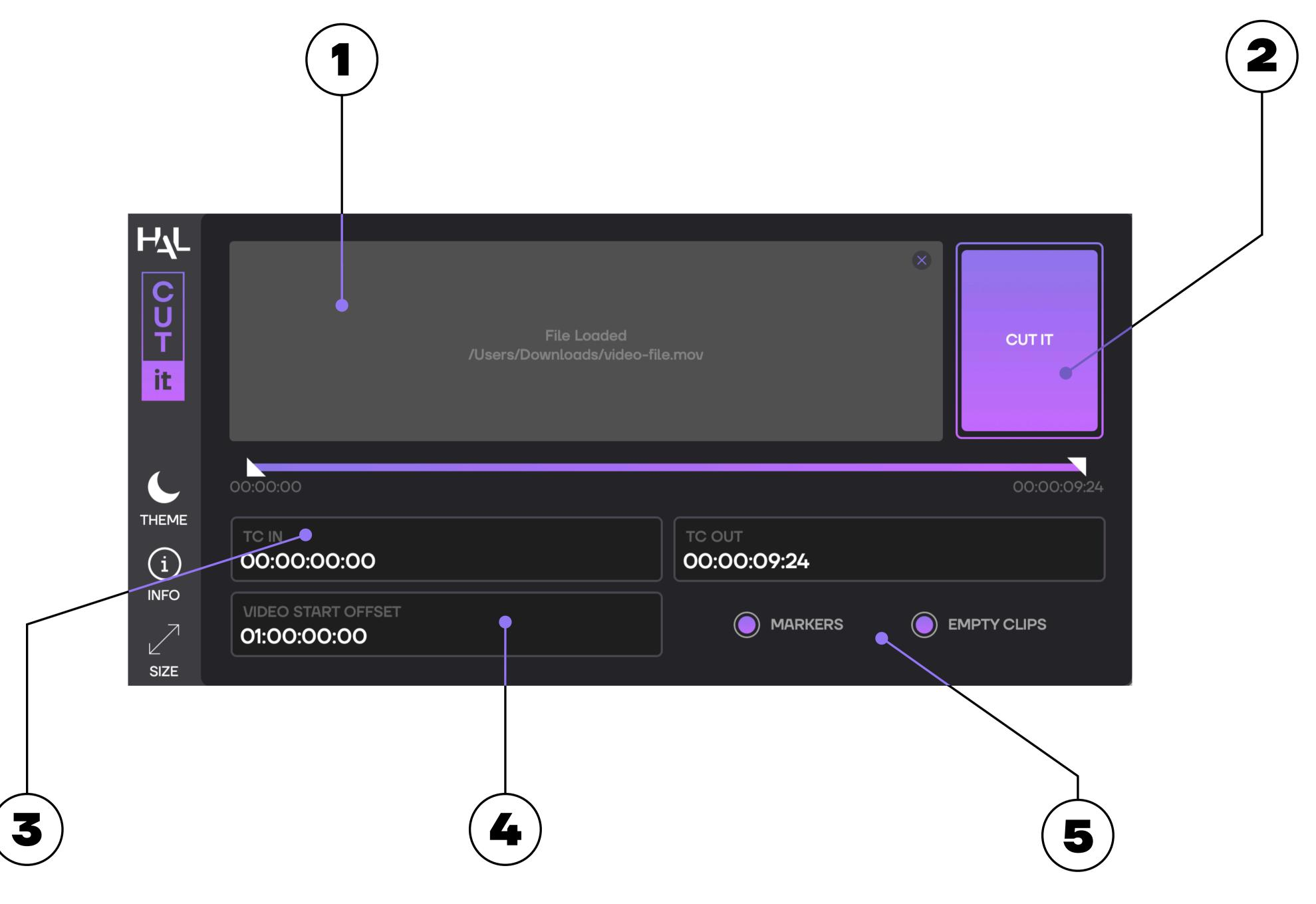
You should then copy and paste the entire code you received from us into the entry form. Select your iLok USB dongle, iLok Cloud or your computer as the activation location to immediately activate the license and confirm the location. If you have authorized Cut-it on an iLok dongle, the dongle containing the correct and activated license must be plugged into your host computer.



Cut-it is a standalone software. It is able to detect video cuts in a video file and then export an AAF file that you can import in major DAWs like Pro Tools or Logic Pro.

Quick start








Drag and drop a video file in the « DRAG YOUR VIDEO OR EDL FILE HERE » area, or load it from your file browser by clicking on the « BROWSE FILES » label.

Cut-it supports the following video codecs:

- . Apple ProRes 422 (including HQ, LT and Proxy)
- . DNxHD
- . H264
- . H265
- . DV25
- . DV50



Clic on the « CUT-IT » button to export an AAF file containing a cut track and/or Pro Tools markers.



### TC in / TC out

Analyse a portion of the video file by entering TC IN and TC OUT datas.

By default, the whole video file is analyzed.



It lets you set the timecode at where you video file is in your DAW (Digital Audio Workstation).



Choose whether you want to export Pro Tools markers and/or a cut track containing empty audio clips cut at each shot change. CUT-IT

### 

### Conception

Cyril Holtz Antoine Martin Lucien Richardson

### Engineering

Noise Makers



François Salmon Charles Verron Vincent Zanetto

### Graphical Design

Anthony Dias Bruno Cabasso

### User Manual

Samya Moineaud



